Kodak



Start here

We're glad you chose this KODAK VERITÉ Wireless Printer. This **Start here Guide** will help you get your printer connected for printing, scanning or copying. We also suggest you access the **Extended User Guide** and read it for quick tips to get the most from your Wireless Printer.

JF120BB ★★★★★



Let's get started. Follow the step by step instructions. You can also download a more detailed Extended User Guide to help you with your new printer. When instructed (#8 of this Start here Guide) you will need to download software to your computer from our website. There are also instructions and links to install apps on your mobile device (smart phone or tablet) and connect your printer to your wireless network for wireless printing and scanning.

If you have read your instructions and still need assistance, you may access our online help at:





For Product Recycling Information, please visit www.kodakverite.com and click on the recycle symbol.

Enter below the model and serial numbers which are located on the back side of the device. Retain this information for future reference.

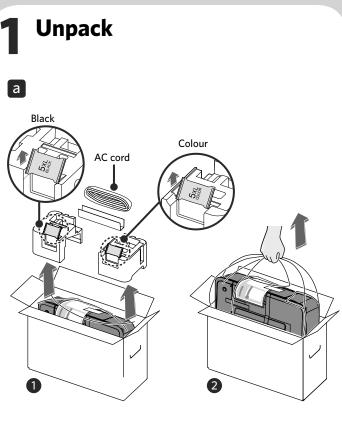
Model No. :

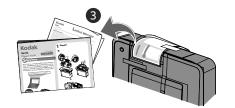
Serial No. :

Windows and the Windows logo are trademarks of the Microsoft group of companies in the United States and/or other countries.

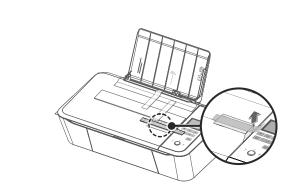
Mac and the Mac logo are trademarks of Apple Inc., registered in the U.S. and other countries. © 2015 Funai Electric Co., Ltd. All rights reserved.

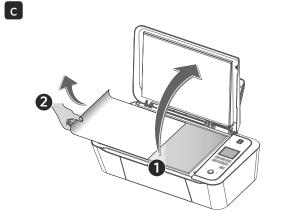
The Kodak trademark and trade dress are used under licence from Eastman Kodak Company.

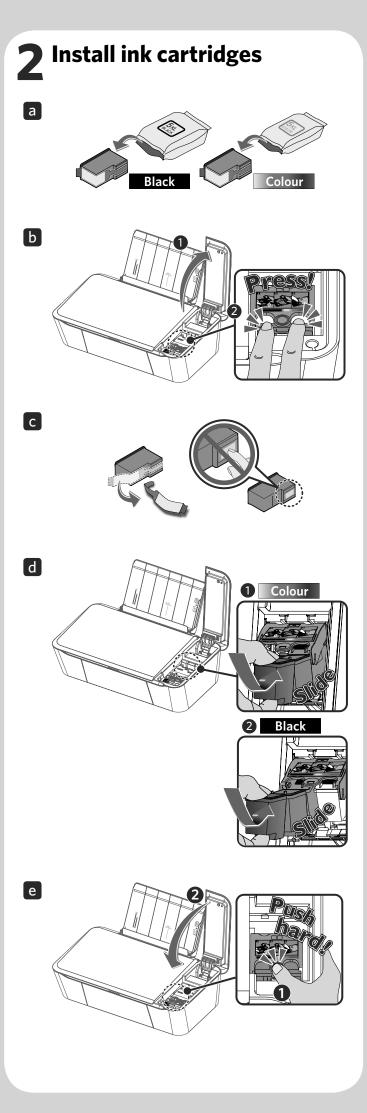


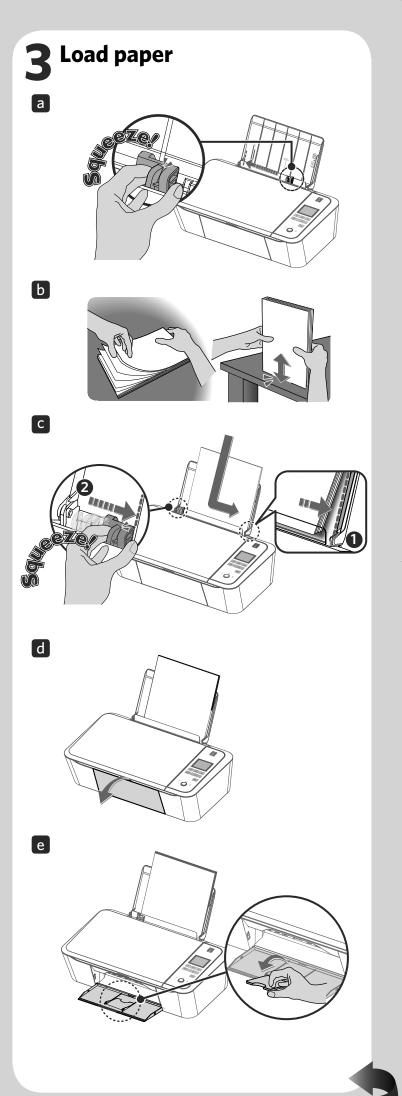


b





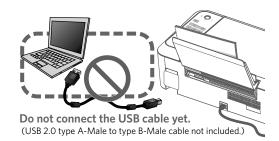




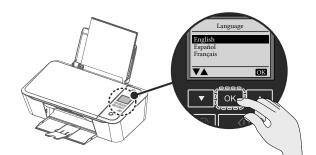
4

4 Turn power on





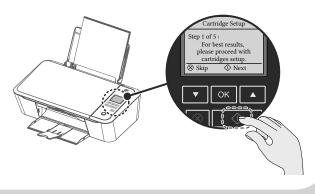
5 Select language

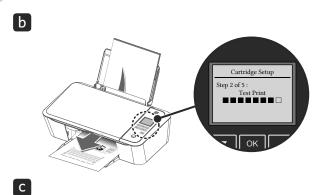


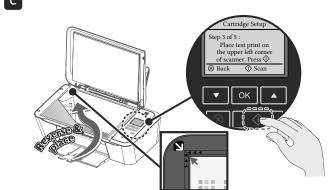
6 Ink cartridge setup

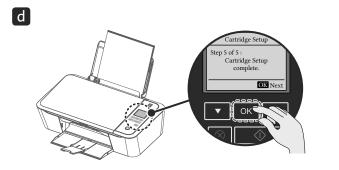
Make sure to use only blank paper (sold separately). Never use coloured or patterned paper when you set the alignment.

Follow instructions on the Menu display.









Wi-Fi setup

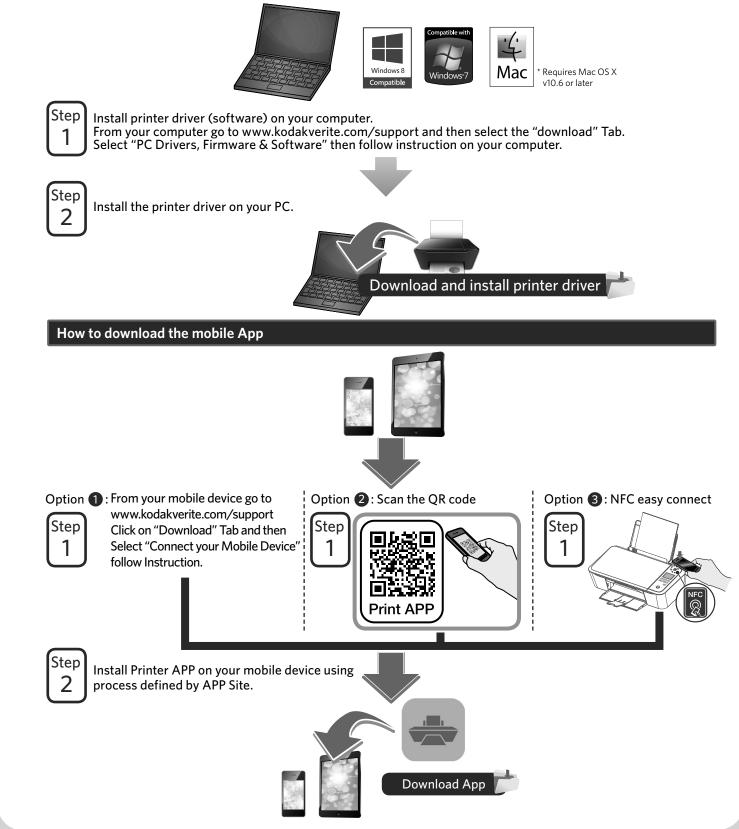
Select Wi-Fi Setup type and follow Menu display instructions.



For more help:

www.kodakverite.com/support

8 Connecting your computer or mobile device How to install the printer driver



Get the Printer Driver and Extended User Guide, or more help at

Printed in China

a



www.kodakverite.com/support